

# **Prospective Plantings**



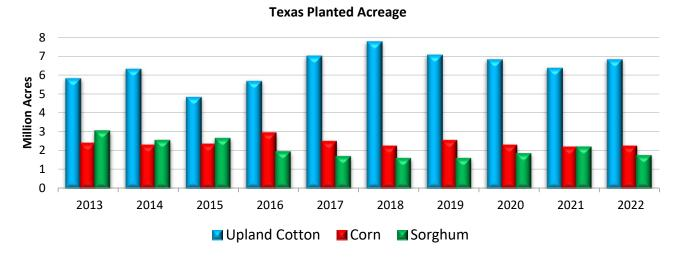
Southern Plains Regional Field Office · Post Office Box 70, Austin, Texas 78767 · 800-626-3142 · <u>www.nass.usda.gov</u> Cooperating with the Oklahoma Department of Agriculture, Food and Forestry and Texas Department of Agriculture

#### March 31, 2022

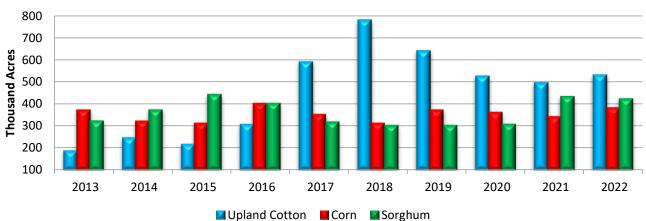
#### **Contact: Greg Bundrige or Brent Chittenden**

This report contains the results from the March Agricultural Survey which was conducted during the first two weeks of March 2022. The estimates provided in this report are intended to reflect grower intentions as of the survey period. New acreage estimates will be made based on surveys conducted in June when crop acreages have been established or planting intentions are firm. We would like to thank all farmers and ranchers who responded to this survey and made these estimates possible.

**Texas Upland cotton** is forecast at 6.80 million acres, up 7 percent from last year. Planting of **Pima cotton** is expected to total 22.0 thousand acres, 29 percent above 2021. Growers intend to plant 2.20 million acres of **corn**, up 2 percent from last year. Producers intend to plant 1.70 million acres of **sorghum** this year, 21 percent below last year.



**Oklahoma Upland cotton** is forecast at 530 thousand acres, up 7 percent from last year. Growers intend to plant 380 thousand acres of **corn**, up 12 percent from last year. Producers intend to plant 420 thousand acres of **sorghum** this year, 2 percent below last year.

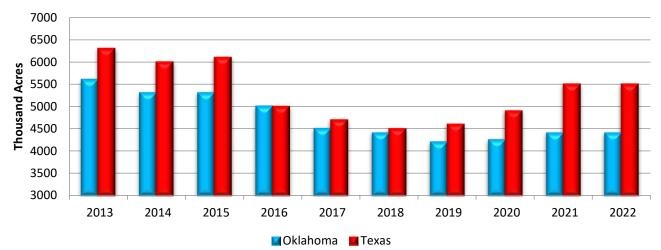


### Oklahoma Planted Acreage

USDA is an equal opportunity provider and employer. To file a complaint of discrimination, write to USDA, Assistant Secretary for Civil Rights, Office of the Assistant Secretary for Civil Rights, 1400 Independence Avenue, S.W., Stop 9410, Washington, DC 20250-9410, or call toll-free at (866) 632-9992 (English) or (800) 877-8339 (TDD)or (866) 377-8642 (English Federal-relay) or (800) 845-6136 (Spanish Federal-relay).

**Oklahoma winter wheat** planted, at 4.40 million acres, is unchanged from a year ago. Planted acreage for **oats** is down 38 percent from last year, at 50.0 thousand acres.

**Texas winter wheat** planted, at 5.50 million acres, is unchanged from a year ago. Planted acreage for **oats** is down 13 percent from last year, at 400 thousand acres.



Winter Wheat Planted Acreage

**Oklahoma canola** acreage increased 58 percent from last year to 19.0 thousand acres. Prospective **soybean** acreage, at 560 thousand acres, is down 3 percent from last year. Planted acreage for **peanuts** is forecast at 13.0 thousand acres, down 19 percent from 2021. An estimated 2.60 million acres will be harvested for **dry hay** this year, down 12 percent from last year.

**Texas rice** acreage decreased 3 percent from last year at 184 thousand acres. Prospective **soybean** acreage, at 160 thousand acres, is up 45 percent from last year. Planted acreage for **peanuts** is forecast at 190 thousand acres, up 6 percent from 2021. An estimated 5.00 million acres will be harvested for **dry hay** this year, down 11 percent from last year.

	Oklahoma				Texas			
Crop	2020	2021	2022 <sup>1</sup>	Percent of previous year	2020	2021	2022 <sup>1</sup>	Percent of previous year
	1,000 Acres	1,000 Acres	1,000 Acres	Percent	1,000 Acres	1,000 Acres	1,000 Acres	Percent
Canola	11	12	19	158	-	-	-	-
Corn	360	340	380	112	2,250	2,150	2,200	102
Cotton, Pima	-	-	-	-	38	17	22	129
Cotton, Upland	525	495	530	107	6,800	6,350	6,800	107
Oats	110	80	50	63	470	460	400	87
Peanuts	15	16	13	81	190	180	190	106
Rice	-	-	-	-	184	190	184	97
Sorghum	305	430	420	98	1,800	2,150	1,700	79
Soybeans	560	580	560	97	120	110	160	145
All Sunflowers	-	-	-	-	63	39	55	141
Winter Wheat	4,250	4,400	4,400	100	4,900	5,500	5,500	100
Hay (dry, harvested)	2,790	2,950	2,600	88	5,010	5,600	5,000	89

#### Planted Acreage of Selected Crops - Oklahoma and Texas: 2020-2022

No estimates made for this state.

<sup>1</sup> Intended plantings for 2022 based on responses from the March 2022 Agricultural Survey.

U.S. Highlights: United States Upland cotton producers intend to plant 12.1 million acres, up 9 percent from last year. Corn acreage, at 89.5 million acres, is down 4 percent from 2021. Sorghum acreage intentions, at 6.21 million acres, are down 15 percent from 2021. Rice acreage is forecast at 2.45 million acres, down 3 percent from last year. Soybean planting intentions are 91.0 million acres, up 4 percent from last year. Winter wheat planted nationally is estimated at 34.2 million acres, up 2 percent from the previous year. Area to be harvested for **all hay** was estimated at 50.3 million, down 1 percent from the previous year.

Planted Acreage of Selected Crops - United States: 2020-2022									
Сгор	2020	2021	2022 <sup>1</sup>	Percent of previous year					
	1,000 acres	1,000 acres	1,000 acres	percent					
Canola	1,824	2,152	2,158	100					
Corn	90,652	93,357	89,490	96					
Cotton, Pima	202	127	176	139					
Cotton, Upland	11,890	11,093	12,058	109					
Dry Beans									
Oats	3,009	2,550	2,547	100					
Peanuts	1,663	1,585	1,571	99					
Rice	3,036	2,532	2,452	97					
Sorghum	5,880	7,305	6,205	85					
Soybeans	83,354	87,195	90,955	104					
All Sunflowers	1,719	1,289	1,416	110					
Winter Wheat	30,450	33,648	34,236	102					
Hay (dry, harvested)	52,238	50,736	50,332	99					

## ~~~~~~~~

<sup>1</sup> Intended plantings for 2022 based on responses from the March 2022 Agricultural Survey.

NASS provides accurate, timely, useful and objective statistics in service to U.S. agriculture. In order to view the full national report, please visit the following website: www.nass.usda.gov/Publications/.